

1-7 X 9" C-Horizontal with Medallions



2- 9 X 10" A- Horizontal Bars



3-7 X 16" A- Horizontal Bars



Address

4-9 X 20" B- Horizontal and Vertical Bars

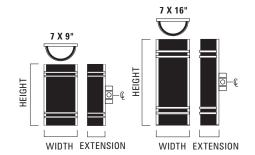
_	_ Project Name	
	Туре Qu	antity
	Specifier	
	Full Name	
	Company	

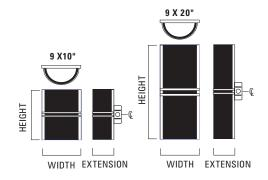
Phone -

Lamping Matrix

Dimensions			Lamping				
Size	Width x Height	Extension**	Quad Tube Compact Compact Fluorescent Fluorescent Compact Fluorescent Fluoresc		Incandescent*	Special	
1	7 X 9"	4" ADA**	N/A	(1)13BX 2GX7 N/A (1)60w Incandescent*			
2	9 X 10"	5 1/2"	(1)Q26 G24q-3	G24q-3 2GX7 N/A Incandesc		(1)100w Incandescent*	Consult Factory Use "SP" Prefix
3	7 X 16"	4" ADA**	N/A			(2)60w Incandescent*	
4	9 X 20"	5 1/2"	N/A	N/A	(1)39BX (2)39BX	(3)75w Incandescent*	

^{*120}V only. Lower wattage incandescent lamps may be substituted.





Ordering Key

S	- 6310						
Mounting	Model	Size	Detail	Lamping	Options	Voltage	Finish
S-Sconce X-Special*		1-7 X 9" 2-9 X 10" 3-7 X 16" 4-9 X 20" X-Special* Specify X:	A-Horizontal Bars B-Horizontal & Vertical Bars C-Horizontal Bars with Medallions D-Horizontal Bars with Round Knobs E-Horizontal Bars with Square Knobs X-Special* Specify X:	See Matrix	O-Standard SA-Satin Acrylic Optional Diffusers: TDW-Top White† TDC-Top Clear† BDC-Bottom Clear BDW-Bottom White X-Special* Specify X:	1- 120V 2- 277V 3- 347V* X- Special* Specify X:	WH-White (painted) PB-Polished Brass SB-Satin Brass PN-Polished Nickel SN-Satin Nickel AB-Architectural Bronze X-Special* Specify X:

Specifications

CONSTRUCTION

Diffuser: pure virgin acrylic Hardware: solid brass and C.R.S Internals: white powdercoated C.R.S.

ELECTRICAL

Quad Lamps: G24q-3, 4-pin base sockets; electronic ballast(s) BX13 Lamps: 2GX7, 4-pin base sockets; electronic ballast BX27 Lamps: 2G11, 4-pin base sockets; electronic ballast BX39 Lamps: 2G11, 4-pin base sockets; electronic ballast Incandescent Lamps: medium base porcelain sockets

CERTIFICATION

All units: UL listed dry location Consult factory for damp location and Canadian labeling.

MOUNTING

Designed for flat wall surfaces using an octagonal J-Box. J-Box is centered on the fixture frame. Fixtures are intended for mounting with their center point at or slightly above eye-level. For applications where fixtures are mounted significantly lower, or when top is plainly visible (such as in stairwells or multi-story atria) optional top diffuser is recommended. Note that this diffuser will reduce total light output of fixture.

†Available for fluorescent Models only. White Translucent Standard. *Consult Factory Prior To Specification

PHOTOMETRICS

IES Photometric files can be generated upon request.

Contact your sales representative.

Note: all finishes are now powder coat

S6310 9_2016

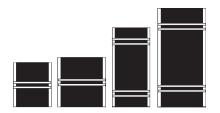
^{**}Complies with maximum 4" extension requirements of the Americans with Disabilities Act



S6310

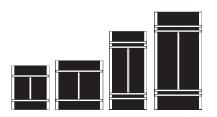
Each style shown is available in 4 sizes and in all finishes.

A-Horizontal Bars







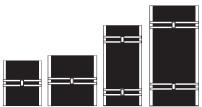








C-Horizontal Bars with Medallions





D-Horizontal Bars with Round Knob

E-Horizontal Bars with Square Knob

